Kinematics Review

Physics 2012

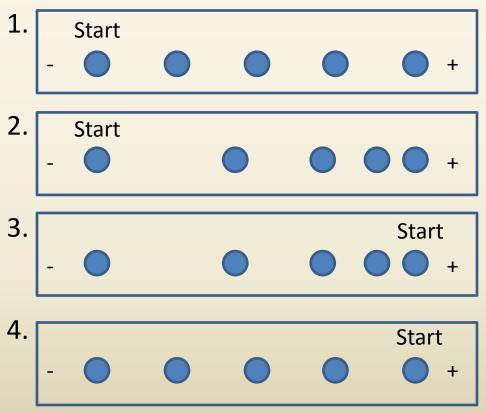
Mom and Junior are driving north in a car. They pass Spike who is standing on the side of the road. Which of these statements are correct?

- 1. Spike sees mom and junior driving South
- 2. Spike is not moving from the perspective of Mom
- 3. Junior is not moving from the perspective of the car
- 4. Spike is stationary in all perspectives
- 5. More than one of these is true
- 6. None of these are true

Elvis is walking east and carrying a potato. Frank walks beside Elvis at the same pace and direction. How does Frank see the potato in his scope?

- 1. Moving East
- 2. Moving West
- 3. Moving North
- 4. Moving South
- 5. Not moving
- 6. The answer cannot be determined

Which dot diagram shows an object that is slowing down?

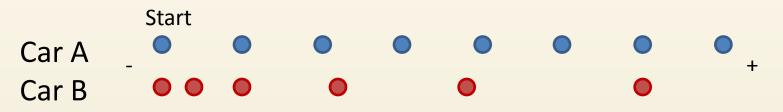


5. None of the above.

Are the cars represented in the dot diagram ever next to each other? Start

- 1. No
- 2. Yes, at the start
- 3. Yes, at the start, instant 2, and instant 7
- 4. Yes, at the start, instant 3, and instant 6
- 5. Not enough information to tell

What is true about the movement of Car A and Car B?



- 1. Car A has a greater acceleration than Car B
- 2. Car B has a greater acceleration than Car A
- 3. Car B is moving at a constant velocity
- 4. 1 and 3
- 5. 2 and 3
- 6. Not enough information to tell

Which statements are true about an object moving at a constant speed?

- 1. Any observer would see the object moving the same way
- 2. A graph of position vs time reading would produce a horizontal line
- 3. The object changes position by the same amount during any time interval
- 4. More than one of the above is correct
- 5. None of the above is correct

Which of these is NOT a physical quantity? (something you can measure)

- 1. Acceleration
- 2. Velocity
- 3. Mass
- 4. Speed
- 5. Ugliness
- 6. Time interval
- 7. More than one of the above are NOT physical quantities

What is not a unit of measurement?

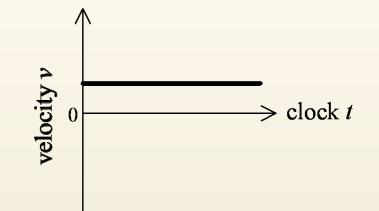
- 1. m (meters)
- 2. cm (centimeters)
- 3. s (seconds)
- 4. m/s
- 5. m/s²
- 6. Δt (time interval)
- 7. More than one of the above is NOT a unit of measurement

At clock reading 2s, a rolling ball is at position 60cm. Which of the following is true?

- 1. The speed of the ball is 30 cm/s.
- 2. The velocity of the ball is 30 cm/s.
- 3. The ball is rolling in the positive direction.
- 4. At clock reading 3s, the ball we be at position 90cm
- 5. More than one of the above is true
- 6. The answer cannot be determined

Which situation can match this graph?

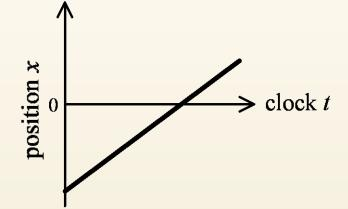
- A pedestrian walks south at a steady pace
- 2. A car is parked by the side of the road



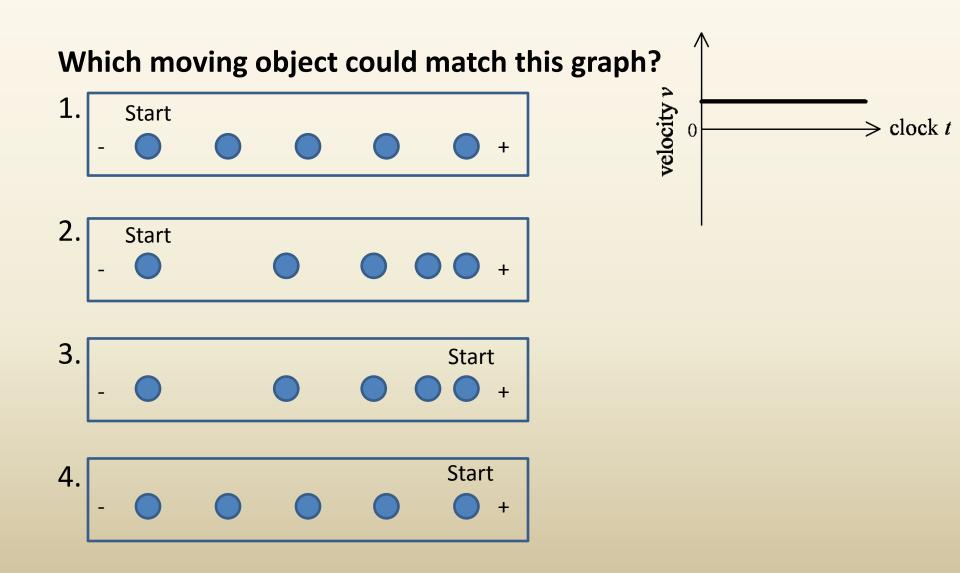
- 3. A ball rolls down a ramp, going faster and faster
- 4. A billiard ball hits a bumper and bounces back in the direction it came
- 5. More than one of the above
- 6. None of the above

Which situation could match this graph?

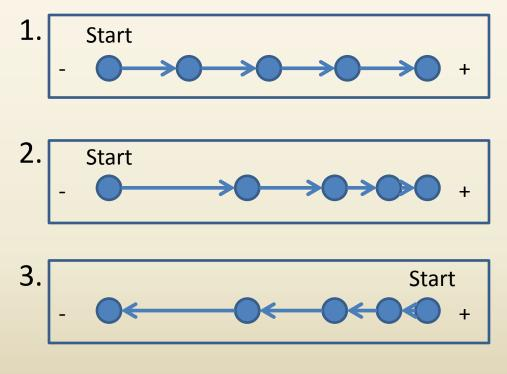
 An object is moving in one direction, slows to a stop, and then starts moving in the other direction

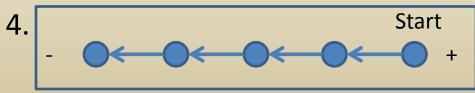


- 2. A pedestrian walks south at a steady pace
- 3. A model rocket accelerates off the launch pad
- 4. A skier glides straight down a hill at an increasing speed
- 5. A ball rolls up a ramp, slowing gradually until it stops

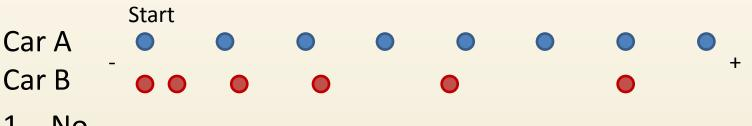


Which of these motion diagrams have a delta-v in the '-' dir?





Do the cars ever have the same speed at the same time?



- 1. No
- 2. Yes, sometime between instant 2 and 3
- 3. Yes, sometime between instant 3 and 4
- 4. Yes, sometime between instant 5 and 6
- 5. Not enough information to tell

IV

Which equation shows an object moving in the positive direction but slowing down?

- I only 1.
- II only 2.
- III only 3.
- 4. IV only
- V only 5.
- Both I and III 6.
- Both II and IV 7.
- 8. Both II and V
- 9. None of them

I:
$$x(t) = (20\frac{m}{s})t + (\frac{1}{2})(2\frac{m}{s^2})t^2$$

II: $x(t) = (-30m) + (5\frac{m}{s})t + (\frac{1}{2})(-4\frac{m}{s^2})t^2$
III: $x(t) = (-10\frac{m}{s})t + (\frac{1}{2})(-3\frac{m}{s^2})t^2$
IV: $v(t) = (-8\frac{m}{s})$
V: $v(t) = (5\frac{m}{s}) + (\frac{1}{2})(-1\frac{m}{s^2})t$

IV

Which equation shows an object moving at a constant speed in the positive direction?

- 1. I only
- 2. Il only
- 3. Ill only
- 4. IV only
- 5. V only
- 6. Both I and III
- 7. Both II and IV
- 8. Both II and V
- 9. None of them

I:
$$x(t) = (20\frac{m}{s})t + (\frac{1}{2})(2\frac{m}{s^2})t^2$$

II: $x(t) = (-30m) + (5\frac{m}{s})t + (\frac{1}{2})(-4\frac{m}{s^2})t^2$
III: $x(t) = (-10\frac{m}{s})t + (\frac{1}{2})(-3\frac{m}{s^2})t^2$
IV: $v(t) = (-8\frac{m}{s})$
V: $v(t) = (5\frac{m}{s}) + (\frac{1}{2})(-1\frac{m}{s^2})t$

Which statement is correct about the motion of this object, based on the information in this table?

- 1. The object changes direction
- 2. The object is moving at an average velocity of 300 cm/s
- 3. The object's initial velocity is in the negative direction
- 4. The object's speed is increasing
- 5. More than one of these is correct
- 6. None of the above are correct

| <i>t</i> (s) | x (cm) |
|--------------|--------|
| 10 | -200 |
| 20 | 100 |
| 30 | 400 |

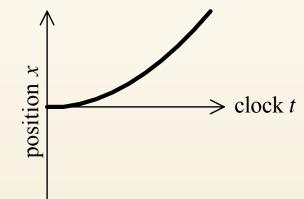
I١

Which equation shows an object initially getting faster?

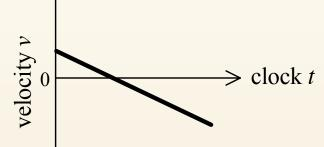
- 1. I only
- 2. Il only
- 3. Ill only
- 4. IV only
- 5. V only
- 6. Both I and III
- 7. Both II and IV
- 8. Both II and V
- 9. None of them

Which mathematical representation of motion could match this graph?

- 1. x = (2 m/s) t
- 2. v = 2 m/s
- 3. $v = (2 \text{ m/s}^2) \text{ t}$
- 4. x = 2 m
- 5. None of these



Which statement is correct about the movingobject described in this graph?



- 1. The object is in motion the whole time
- 2. The object is going slower and slower the whole time
- 3. The object is moving with a constant velocity
- 4. The object is moving with a constant acceleration
- 5. None of these is correct

Λ

> clock *t*

velocity ν_{0}

Which graph could describe the same moving object as this graph does?

